(Nintendo)

The Real Game Begins DMG-A3BE-USA-1

FIREFRE



INSTRUCTION BOOKLET



WARNING: PLEASE READ THE ENCLOSED CONSUMER INFORMATION AND PRECAUTIONS BOOKLET CAREFULLY BEFORE USING YOUR NINTENDO® HARDWARE SYSTEM OR GAME PAK.

THIS PRODUCT HAS BEEN RATED BY THE ENTERTAINMENT SOFTWARE RATING BOARD. FOR INFORMATION ABOUT THE ESRB RATING, OR TO COMMENT ABOUT THE APPROPRIATENESS OF THE RATING, PLEASE CONTACT THE ESRB AT 1-800-771-3772.

SAFETY FIRST...

- This is a high precision game with complex electronic circuitry. It should not be stored or used in places that are very hot or cold.
 Never hit or drop it. Never attempt to open it or take it apart.
- Don't touch the connectors or get them wet or dirty; this will damage the game circuitry. Keep them clean by storing the Game Pak in its protective case.
- Don't clean with benzene, paint thinner, alcohol or similar solvents.
- If you play for long periods of time, take a 10 to 15 minute break every hour or so.

LICENSED BY



NINTENDO, GAME BOY AND THE OFFICIAL SEALS ARE REGISTERED TRADEMARKS OF NINTENDO OF AMERICA INC. © 1991 NINTENDO OF AMERICA, INC.



THIS OFFICIAL SEAL IS YOUR ASSURANCE THAT NINTENDO HAS APPROVED THE QUALITY OF THIS PRODUCT. ALWAYS LOOK FOR THIS SEAL WHEN BUYING GAMES AND ACCESSORIES TO ENSURE COMPLETE COMPATIBILITY. ALL NINTENDO PRODUCTS ARE LICENSED BY SALE FOR USE ONLY WITH OTHER AUTHORIZED PRODUCTS BEARING THE OFFICIAL NINTENDO SEAL OF QUALITY.

CONTENTS

GAME FEATURES
PICKUPS 8-10
CONTROLS
GADGETS
GADGETS CONTROL CHART 15-18
LEVELS 19-23
CHARACTER PROFILES 28-28

A chance remark inside the high-tech corridors of Wayne Enterprises leads to madness! Join Batman and Robin as they battle Two-Face and a strange new menace who calls himself The Riddler. With his saucy sidekicks Sugar and Spice, Two-Face has all the ingredients necessary to make mayhem! You'll see the Dark Knight battle all manner of monstrous malevolents, you'll see a night at the circus turn into a free-for-all with Batman in the center ring! The action takes you from the Gotham City subways to the inner recesses of Claw Island as you fight one fierce foe after another to insure that the legend of Batman lives on...forever!

BEFORE YOU ANSWER THE BAT-SIGNAL...

LOADING:

- I. Make sure the power switch is OFF.
- 2. Insert the BATMAN™ FOREVER Game Pak as described in your NINTENDO GAME BOY® instruction manual.
- 3. Turn the power switch ON.

When the BATMAN™ FOREVER title screen appears, press the START BUTTON. You may then set the difficulty level. Choose between Easy, Medium and Hard play skill levels. Once you've chosen a skill level, press any button. You will then see the gadgets select screen. After selecting your gadgets, press the START BUTTON to begin game play.



GAME PLAY

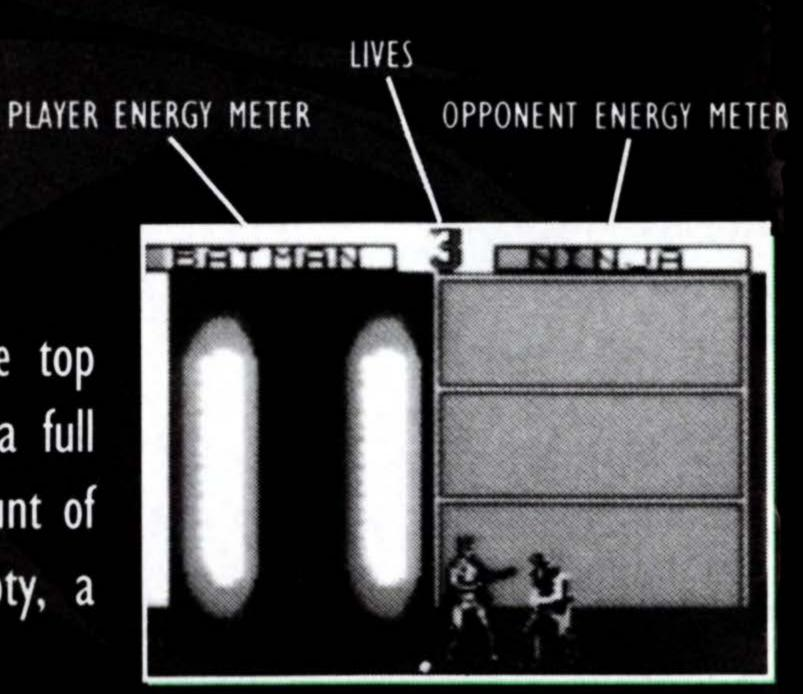
Follow the story of BATMAN™ FOREVER, playing as Batman through 4 levels until Gotham City is free from the depredations of Two-Face, The Riddler and their horrible helpers.

GAME FEATURES

SCREEN:

ENERGY BARS

A player's energy appears as an energy bar at the top left of the screen. Players begin each level with a full energy bar. As a player sustains damage, the amount of energy remaining decreases. When the bar is empty, a player has lost all energy and loses a life.



ENEMY ENERGY BARS

The health of the last enemy hit by a player is displayed in an energy bar at the top right of the screen. This allows a player to see how much damage an enemy has taken, and how great a threat he still poses. When an enemy's health is completely depleted, that enemy is finished and the energy bar will go to empty. If a player strikes several enemies in a row, only the last one hit will have his or her energy displayed.

LIVES

Players begin the game with a number of lives in which to complete BATMAN™ FOREVER Earn extra lives by picking up Two-Face coins on their proper side. Once a player has sustained enough damage to lose a life, the player may elect to continue play by using one of six Continues.

SCORING/ LEVEL STATISTICS

At the end of each level, percentages are given for the amount of pickups a player has recovered, the number of villains subdued, and for the percentage of secret areas a player has managed to uncover in the level. If you get 100% in any level, you will earn a significant bonus.



PICKUPS

PARTIAL ENERGY

Collecting this icon partially restores Batman's energy.

FULL ENERGY

Collecting this icon fully restores energy.

EXTRA TIME

In the Gotham City Hippodrome, every second counts! Get extra time to defuse the situation by collecting these icons.

RIDDLER BOXES

Riddler Boxes containing game tips can be collected throughout the game. These tips are in the form of riddles which a player must solve in order to take advantage of the game tips. It's not easy, but it adds an exciting brain-teasing element to your battle for Gotham City's streets!

TWO FACE COINS

Collecting it while the scarred face is showing gives a player full energy.

Collecting it while the smooth side is showing gives you an extra life.

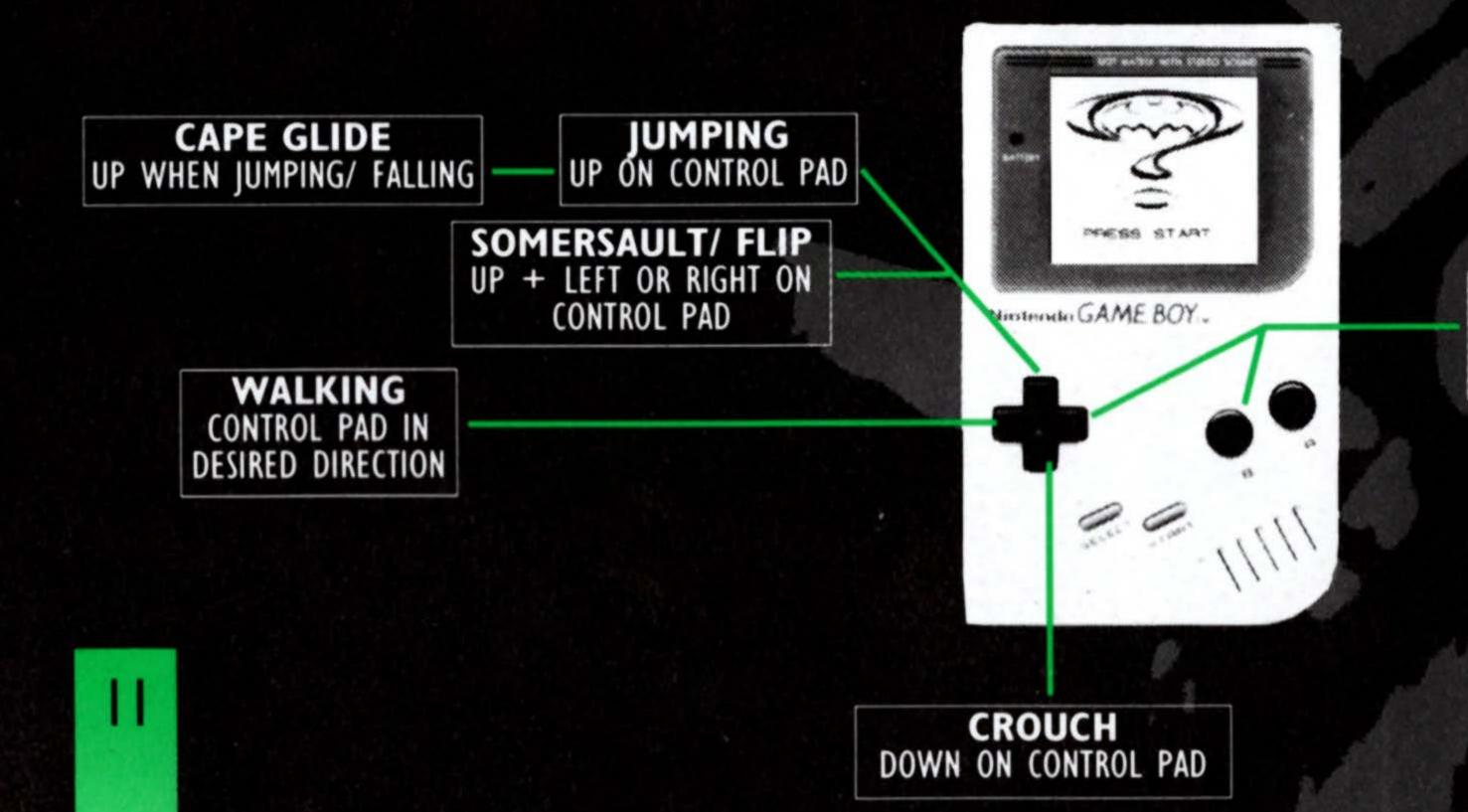
GADGET BLUEPRINTS

Collect all four on a given level to gain use of a particular gadget for the following level.

CONTROLS

Note: Towards means pressing the CONTROL PAD in the direction of the opponent, Away means pressing it in the opposite direction.

MOVING



ROLL TOWARDS, TOWARDS + A (AWAY, AWAY + A)

FIGHTING

Nintendo GAME BOY.

LOW KICK

+ TOWARDS

+ DOWN

BLOCK SELECT BUTTON

LOW PUNCH

+ TOWARDS or AWAY

+ DOWN

GRAB ENEMY
TOWARDS, TOWARDS or
AWAY, AWAY + B.

Once you've grabbed an enemy, there are several spectacular ways to punish him.

TWO HEAD SMASH (when surrounded) = TOWARDS, TOWARDS + PUNCH

THROW ENEMY (when enemy is grabbed) = AWAY

THROW GRABBED ENEMY BEHIND YOU = FORWARD

(when enemy is grabbed behind you)

GADGETS

For Gadget Controls, please see the Gadgets Chart on pages 15-18.

STANDARD GADGETS

Batman has three default gadgets. These gadgets do not need to be selected by a player before entering a level.

OPTIONAL GADGETS


At the beginning of each level, a player may choose to swap in one of the Optional gadgets displayed in the **Batcomputer**. Different gadgets are available at different levels. To select an Optional Gadget, follow the instructions under Selecting Gadgets.

BLUEPRINTS

In each level of the game, Batman must search for pieces of gadget blueprints stolen from the Batcave by The Riddler. If Batman succeeds in finding all four blueprints to a particular gadget, that gadget will be added to a player's Optional Gadgets lists in the Batcomputer at the end of the level. Try to find and collect these spectacular prototype gadgets!

SELECTING GADGETS

There are many gadgets available in BATMAN™ FOREVER, but only five gadgets can be carried at one time. The good news is that the supply of gadgets is unlimited, allowing them to be used as often as needed. A player chooses gadgets at the beginning of each level. When you get to the Gadgets Select screen on the Batcomputer, you will see three default gadget icons displayed, along with two optional gadgets. The first three gadgets are always available, while any one of the remaining two gadgets may be swapped in from the Optional Gadgets list. To swap in an optional gadget, first highlight it with the Control Pad, then press the B BUTTON. That gadget will now appear among your available gadget. Once a player has chosen gadgets for a particular level, pressing the START BUTTON will bring the player right into the next level.



BATARANG

The **Batarang** is a bat-shaped throwing gadget. Though a single Batarang causes little damage to an enemy, firing several in quick succession can prove damaging.

DOWN TO TOWARDS + A

GRAPPLING HOOK

The Grappling Hook is a large steel hook attached to a reinforced wire. It can be used in a variety of ways depending on the angle it's fired at. When fired at angle of 90° (Towards, Down + B), the hook wraps around objects in the ceiling, allowing Batman to hoist himself from platform to platform.

When fired at a 45° angle (Down, Towards + B), Batman is able to swing from the imbedded hook.

DOWN, TOWARDS + B or AWAY, TOWARDS + A

CAPE MORPH

When the going is tough, the Cape Morph protects Batman from any physical harm, be it from bad guys or some belligerent bit of scenery.

TAP B while BLOCKING (SELECT)

HOMING BATARANG

The Homing Batarang is a remarkable bit of weaponry. Once thrown, the Homing Batarang will strike the closest enemy, then veer off after the next until it has struck three times, unless an enemy is deft enough to either duck under it, jump over it, or knock it out of the air with a punch. Useful for hitting enemies behind you.

DOWN to TOWARDS while HOLDING B

SONIC PULSE GLOBE

A globe usually explodes on contact with an enemy.

AWAY, DOWN, OWARDS + B

FLASH PELLET

Throw this Flash Pellet to the floor and watch your enemies flail helplessly in the blinding light.

TOWARDS to DOWN + B

SLIPPERY GOO

Firing a gadget loaded with Slippery Goo at the floor spreads a slippery film that causes anyone who steps in it to slide helplessly across the floor. An enemy caught in a pool of this is defenseless, and Batman is able to treat a foe to some caped justice without fear of being hit.



BAT BOLA

When Batman throws this **Bat Bola**, it temporarily ties up any enemy it hits, leaving Batman free to knock some sense into wriggling wrong-doers.

AWAY TOWARDS + A

ELECTRIC PELLET

A shot of this juice stuns opponents and keeps them stuck on the ground.

DOWN TOWARDS + A

FORCE WALL

The most powerful defensive gadget in the Batcave, the Force Wall is a small cube which, when thrown at the floor, pops open and emits a ray which enemies find impenetrable. The ray prevents enemies from crossing until they have caused enough damage to it, but Batman can walk through it unharmed. The ray lasts for a few seconds or until it has taken three hits (whichever comes first).



STICKY GOO

The opposite of Slippery Goo, Sticky Goo is an adhesive puddle that renders all who step in it briefly immobile, allowing the Dark Knight to administer some lessons in manners to unlucky bad guys.



Blueprint Gadgets are collected at various levels throughout the game. You must figure out how to use them.

SAW BLADE LAUNCHER

Cut enemies down to size with this razor honed gadget which ricochets off walls and floors.

BAT CUFFS

Put a halt to advancing henchmen with the Bat Cuffs. These attach to enemies, and then explode!

HOLOGRAPHIC DECOY

Confuse the enemy by throwing up holographic decoys for them to chase, while the real Batman throws some real punishment their way.

X-RAY GOGGLES

See through the dark designs of your enemies when you use these special specs

ROCKET BOOTS


Donning these special boots will propel the wearer towards an enemy in a rocket-powered tackle.

LEVELS

BATMAN™ FOREVER consists of 4 levels. These levels follow the story of Batman and Robin's battle against Two-Face and The Riddler, and must be completed sequentially. The four story levels of BATMAN™ FOREVER consist of both main areas and secret hidden areas. To gain the highest score and successfully complete the game, a player must find and access all main and secret areas, and take advantage of the pickups and other game secrets that are available in each. Below is a description of the various levels Batman must complete to spare Gotham City from the terror of Two-Face and the wrath of The Riddler!

SECOND BANK OF GOTHAM CITY

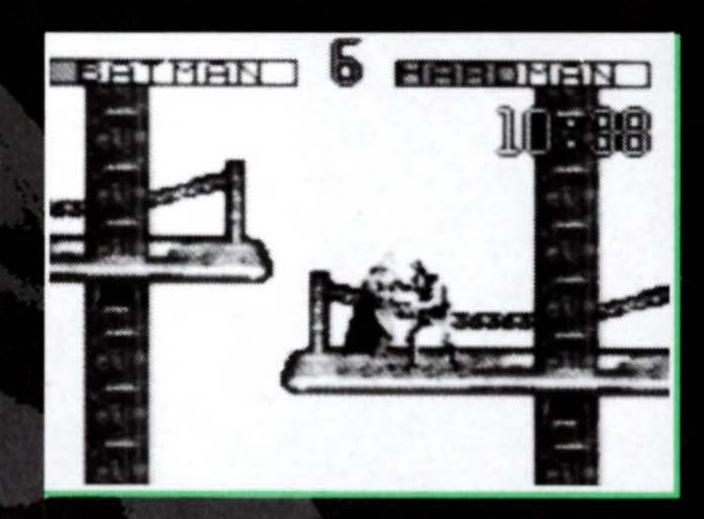
Having escaped Arkham Asylum for the Criminally Insane, Two-Face wastes no time in bringing his special brand of mayhem to Gotham City! He and his henchmen have taken over the entire Second Bank of Gotham City building, and threaten the lives of the bank watchmen they have taken as



hostages. Two-Face's plan: to hijack an entire vault from the bank! You must fight your way to the 22nd floor, where Two-Face and his band of thugs are getting ready to remove the safe. You'll need to concentrate on freeing all the watchmen in order to thwart the would-be bank robbers. Be sure to question every aspect of your surroundings for special pickups and hidden entryways.

THE CIRCUS

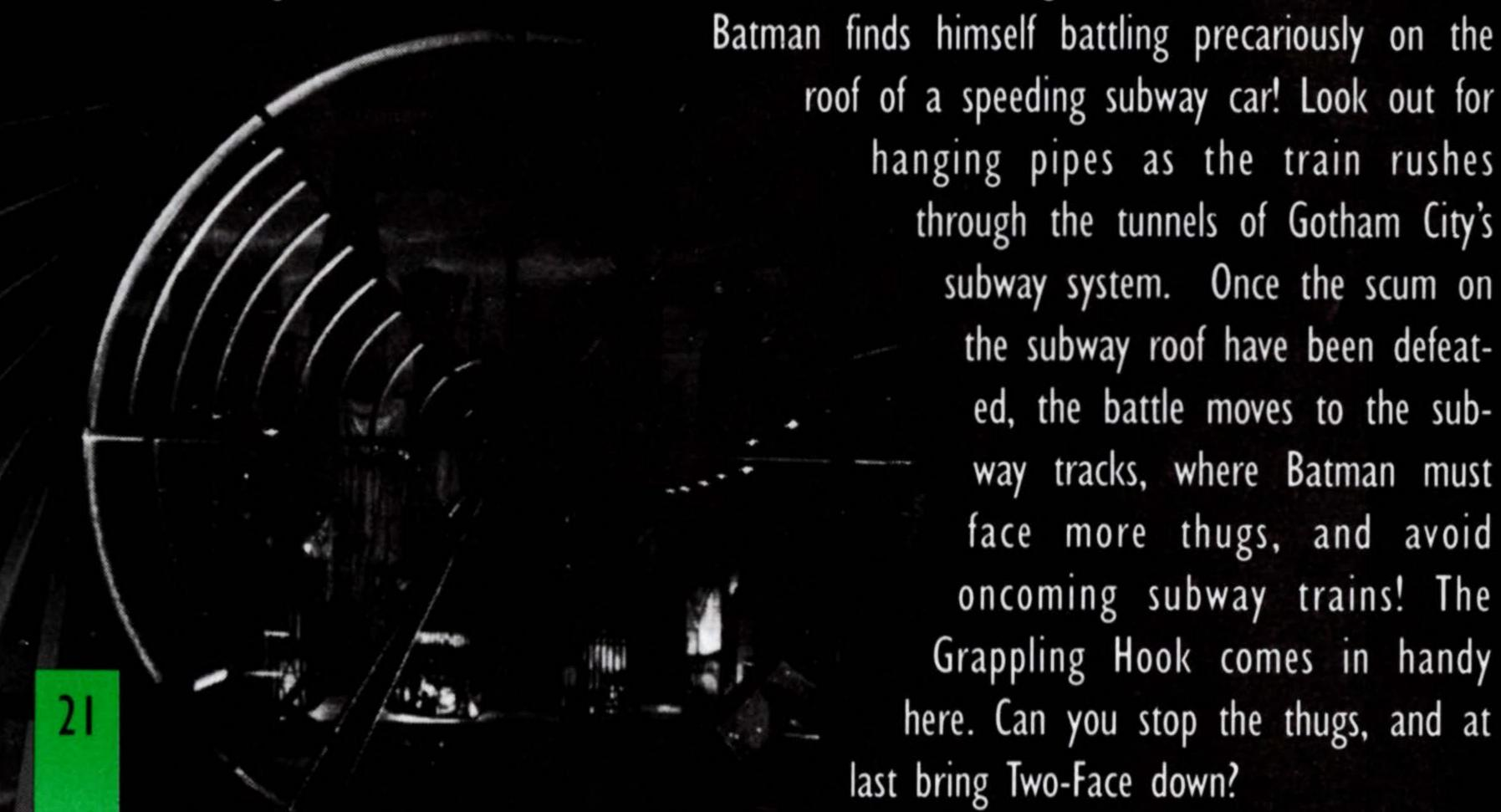
Two-Face and a gang of criminal clowns threaten to explode a bomb over the bigtop! Batman battles killer clowns and other fierce fiends in the Hippodrome, from the center ring to the highwire! Time is running out as the countdown to destruction ticks off on your screen! You've got to reach the rooftop and disarm the



bomb before your chances read 00! Luckily, there are extra time pickups available, so don't give up, even if time is tight!


ABANDONED SUBWAY STATION

As Two-Face flees the scene of his outrage at the Circus, Batman is in close pursuit! You must try to thwart the escape of Two-Face as he flees into an abandoned subway station. It's dirty, dark, and dangerous down there! When one of Two-Face's thugs blows a hole in the floor,



CLAW ISLAND

At last the battle has come home to **Ed Nygma!** The brainy badguy has kidnapped **Dr. Chase Meridian**, so now Batman is fighting not just for justice, but for love! Batman is bent on ending the outrages once and for all, and payback will be sweet.



Landing on the rocky shore of Claw Island, Batman fights his way into the deadly domain. Once inside, the fight continues as an elevator brings the Dark Knight closer to his foes. Next he faces the booby-trapped factory where Nygma's boxes are made, a factory full of furious felons.

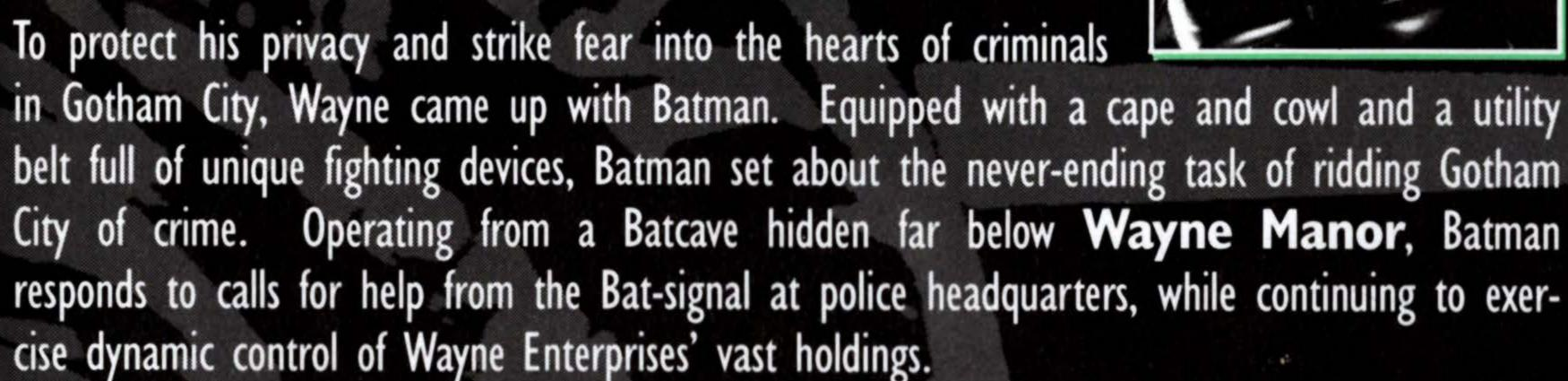
Suddenly Batman is thrust into a holographic nightmare world of question marks, a torture test of physical might and mental toughness. He must endure if he's to reach The Riddler and free Dr. Chase Meridian!

At last, our hero arrives at the Claw Island throne room — the site of the final showdown with both Two-Face and The Riddler! Will the Dark Knight rescue the beautiful Dr. Chase Meridian and save Gotham City? To do so, he must face the wrath of Two-Face. If he can somehow overcome the dual desperado, he'll find that The Riddler has created a superstrength powersuit for his scrawny self, making him a suddenly tough opponent! Batman must turn this encounter into The Riddler's Waterloo, or meet a watery end! If he can defeat The Riddler in his terrible outfit, Batman will find that Nygma's brain is ready to burst with information, and he'll have his hands full trying to avoid the concentrated bursts of mental energy The Riddler fires. Even without his special suit, the wispy Riddler's brain sucking has made him a combat expert with more than a few tricks up his sleeve! Keep on battling, Batman — the end is almost near!

CHARACTER PROFILES

BATMAN

Millionaire Bruce Wayne felt responsible for his parent's murder in an alley outside a movie theater when he was a little boy. To deal with the senselessness of their death and his own anger, Wayne turned himself into a crimefighter second to none, spending countless years mastering martial arts, criminal science and advanced weapons engineering.




With the help of Dr. Chase Meridian, Bruce Wayne now wrestles with the obsessive drive that made him the Dark Knight, a drive that he hopes to understand as he battles against villains that know his innermost thoughts and are eager to exploit any weakness!

TWO-FACE

Doctors or lawyers might argue about what it means to be "criminally insane", but there's no doubt about **Harvey Dent**: he's stark raving crazy!

His world is evenly and absolutely divided into opposites: black or white, good or evil, life or death!

Many years ago, when serving as the District Attorney of Gotham City, Harvey Dent was horribly scarred by underworld kingpin Boss Moroni during an indictment hearing. The resulting left-brain damage turned Dent into a violent criminal. Dent went on a vicious crime spree until he was brought to justice by Batman and sentenced to life in Arkham Asylum for the Criminally Insane. Since then, he has obsessively plotted his revenge against Gotham City and its mysterious guardian. Dent now calls himself Two-Face, and it is a fitting name for this villain. He is of two minds about



everything save this: a raging desire to destroy Batman and Robin!

THE RIDDLER

For a brilliantly talented young man to want only the notice and approval of his idol Bruce Wayne might be merely pathetic, if that desire didn't hold the seeds of a pathology that would bring his brilliance to the full flower of madness! When his employer Bruce Wayne

dismisses Ed Nygma's brain-wave reading 3-D entertainment invention as raising ethical concerns over mind manipulation, something snaps in the fragile psyche of the inventor. His hard work derided by his idol! Snubbed by the man he most wishes to be like! Revenge will be sweet, Mr. Wayne!

Nygma discovers that his invention works as a "brain drain" with the capability to read and capture the neural power of others, increasing Nygma's knowledge by an order of magnitude! Is there no stopping the pondering powerhouse? He teams up with Two-Face to make use of Two-Face's criminal expertise in order to raise



enough money to market the 3-D entertainment device. At the resulting crime scenes, the green-costumed Nygma leaves puzzles intended to goad Batman. Soon the media have

Nygmatech off the ground, the results are immediate and impressive. He sells millions of his holograph devices as an entertainment, all the while siphoning off the neural power of his unwitting customers and making it his own. He even manages to overcome his physical frailty by building an armored suit that is more than a match even for the battle strengthened likes of Batman and Robin! His ever-increasing intelligence makes him all but impossible to outwit!


DR. CHASE MERIDIAN

Mental health never came in such a beautiful package! The lovely Dr. Chase Meridian is in love with two men: Batman and Bruce Wayne! As she helps Bruce Wayne struggle with the repressed memory of his parent's murder, the demons that drove him to become Batman come to the surface. When the expanding consciousness of The Riddler reads Batman's mind, he learns of Batman's affection for the beautiful doctor and kidnaps her: sweet bait to trap a flying bat!



ROBIN

Like Bruce Wayne, Dick Grayson witnessed the murder of his parents and swore to dedicate himself to bringing the criminals to justice. Under the strong wing of Batman, young Dick managed to set aside his bitterness and thirst for revenge, turning them into a passion for righting wrongs and battling evil. As Robin, he is Batman's trusted crimefighting partner. When one of them is in danger, the other is sure to help find a way a way out of it!



NOTES

ACCLAIM LIMITED WARRANTY

Acclaim Entertaiment, Inc. (ACCLAIM) warrants to the original purchaser only of this ACCLAIM software product that the medium on which this computer program is recorded is free from defects in materials and workmanship for a period of ninety (90) days from the date of purchase. This ACCLAIM software program is sold "as is," without express or implied warranty of any kind, and ACCLAIM is not liable for any losses or damages of any kind resulting from use of this program. ACCLAIM agrees for a period of ninety (90) days to either repair or replace, at its option, free of charge, any ACCLAIM software product, postage paid, with proof of date of purchase, at its Factory Service Center. Replacement of the game pak, free of charge to the original purchaser (except for the cost of returning the game pak) is the full extent of our liability.

This warranty is not applicable to normal wear and tear. This warranty shall not be applicable and shall be void if the defect in the ACCLAIM software product has arisen through abuse, unreasonable use, mistreatment or neglect. THIS WARRANTY IS IN LIEU OF ALL OTHER WARRANTIES AND NO OTHER REPRESENTATIONS OR CLAIMS OF ANY NATURE SHALL BE BINDING ON OR OBLIGATE ACCLAIM. ANY IMPLIED WARRANTIES APPLICABLE TO THIS SOFTWARE PRODUCT, INCLUDING WARRANTIES OF MERCHANTABILITY AND FITNESS FOR A PARTICULAR PURPOSE, ARE LIMITED TO THE NINETY (90) DAY PERIOD DESCRIBED ABOVE. IN NO EVENT WILL ACCLAIM BE LIABLE FOR ANY SPECIAL, INCIDENTAL OR CONSEQUENTIAL DAMAGES RESULTING FROM POSSESSION, USE OR MALFUNCTION OF THIS ACCLAIM SOFTWARE PRODUCT.

Some states do not allow limitations as to how long an implied warranty lasts and/or exclusions of liability may not apply to you. This warranty gives you specific rights, and you may also have other rights which vary from state to state.

This warranty shall not be applicable to the extent that any provision of this warranty is prohibited by any federal, state or municipal law which can not be pre-empted.

REPAIRS/SERVICE AFTER EXPIRATION OF WARRANTY

If your game pak requires repair after expiration of the 90-day Limited Warranty Period, you may contact the Consumer Service Department at the number listed below. You will be advised of the estimated cost of repair and the shipping instructions.

ACCLAIM CONSUMER SERVICES HOTLINE (516) 759-7800

*BATMAN and all related elements are the property of DC Comics TM & © 1995. All rights reserved. Developed by Probe Software. Acclaim is a division and registered trademark of Acclaim Entertainment, Inc. © 1995 Acclaim Entertainment, Inc. All rights reserved. FOREMAN FOR REAL is a trademark of Acclaim Entertainment, Inc. Developed by Software Creations of America. Proprietary Motion Capture System (MCS) is the sole property of Acclaim Entertainment, Inc. © 1995 Acclaim Entertainment, Inc. All rights reserved. Marketed by Acclaim. Distributed by Acclaim Distribution, Inc. One Acclaim Plaza, Glen Clove, NY 11542-2708.

Callific Sagari E.O.R. R. E.



UPINIENT SYSTEM

Marketed by Acclaim Distributed by Acclaim Distribution, Inc.

One Acclaim Plaza, Glen Cove, NY 17542-2708.

Contact the ESRB at 1-800-771-3772 for more information on game ratings.

ACCim

entertainment, inc.

PRINTED IN JAPAN